

POLOS



K020 Vital

Companion Style KL020 Lady Vital

MINI-PIQUE PERFORMANCE POLO

- 5 oz. polyester mini-pique knit
- Tri-Mountain UltraCool® moisture-wicking
- Rib-knit collar with 3-button placket
- Open cuffs, square bottom with side vents

DECORATION EMB HT LZR BHT SIZES S-6XL, LT-6XLT*

*Extended sizes up to 4XL/4XLT available on ALL colors

*Extended sizes 🗉 up to 6XL/6XLT available on Black, Gray, Navy, Red & Royal

PCS (P)	1-49	50-299	300-799	+008
S-XL	\$17.50	\$16.50	\$15.50	\$14.50
2XL-6XL	LT-6XLT	add 9	2.00 each si	ze up



K030 Stalwart SNAG-RESISTANT POLO

Companion Style KL030 Lady Stalwart

- 5 oz. polyester mini-pique knit
- Tri-Mountain UltraCool® moisture-wicking
- Self-fabric collar with three-button placket
- Open cuffs and square bottom with side vents

DECORATION EMB HT LZR BHT



SIZES S-4XL, LT-4XLT*

*Extended sizes 🖹 available in marked colors

PCS (P)	1-49	50-299	300-799	800+
S-XL	\$24.00	\$22.50	\$21.00	\$19.50
2XL-4XL	LT-4XLT	add \$2.00 each size up		



K505 Men's Luxe Polo ULTRA SOFT DOUBLE-PEACHED POLO

- 6.7 oz. 92% polyester/8% spandex
- Tri-Mountain UltraCool® moisture-wicking
- Ultra soft double-peached jersey knit
- 3-button placket, rib-knit collar and cuffs
- Square bottom with side vents

DECORATION EMB HT LZR BHT SIZES S-4XL



S-XL \$36.00 \$34.00 \$32.00			
	\$30.00		
2XL-4XL add \$2.00 each size	add \$2.00 each size up		



Companion Style KL505 Women's Luxe Polo



095 Element

092 Accent

CORE EASY CARE POLO

- 6 oz. 60% cotton/40% polyester pique knit
- Three horn button placket
- Rib-knit collar and cuffs
- Square bottom with side vents

DECORATION EMB HT BHT SIZES S-4XL, LT-4XLT*

*Extended sizes (E) available in marked colors

PCS (P)	1-49	50-299	300-799	+008
S-XL	\$17.50	\$16.50	\$15.50	\$14.50
2XL-4XL L	T-4XLT	add \$	2.00 each si	ze up



158 Vigor

Companion Style 156 Vision

PIQUE PERFORMANCE POLO

- 5.5 oz. polyester pique knit
- Tri-Mountain UltraCool® moisture-wicking
- Rib-knit collar with three-button placket
- Mesh side panels and open cuffs

DECORATION EMB HT LZR BHT SIZES S-4XL, 5XL-6XL | LT-6XLT*

*Extended sizes 🕫 available in marked colors

PCS (P)	1-49	50-299	300-799	800+
S-XL	\$29.50	\$28.00	\$26.50	\$25.00
2XL-6XL	LT-6XLT	add \$	2.00 each si	ze up



145 Blitz PERFORMANCE COLORBLOCK POLO

- 6 oz. polyester jersey knit
- Tri-Mountain UltraCool® moisture-wicking
- Antimicrobial technology to keep you fresh
- Contrast panels along shoulders and sides
- Rib-knit collar with 3-button placket
- Open cuffs and square bottom
- 26 team color combinations

DECORATION EMB HT LZR BHT SIZES S-4XL, 5XL-6XL | LT-4XLT*

*Extended sizes (E) available in marked colors



PCS (P)	1-49	50-299	300-799	800+
S-XL	\$35.50	\$33.50	\$31.50	\$29.50
2XL-6XL	LT-4XLT	add 9	\$2.00 each si	ze up



Companion Style 143 Lady Blitz

WOVENS



W700LS Regal LS **BRUSHED TWILL SHIRT**

- WL700LS Lady Regal LS
- 3.8 oz. 60% cotton/40% poly brushed twill
- Button-down collar and left chest pocket
- Two-button adjustable cuffs and back yoke with double pleats, dyed-to-match buttons

DECORATION EMB HT BHT SIZES S-4XL. LT-4XLT*

*Extended sizes 😑 available in marked colors

PCS (P)	1-49	50-299	300-799	+008
S-XL	\$26.50	\$25.00	\$23.50	\$22.00
2XL-4XL	LT-4XLT	add \$2.00 each size up		ze up



770 Professional

Companion Style 762 Specialist

STAIN-RESISTANT LONG SLEEVE

- 5.5 oz. 60% cotton/40% polyester twill
- **DuPont™ Teflon® fabric protector** to resist stains
- Button-down collar with two-button cuffs
- Chest pen pocket and back yoke, horn buttons

DECORATION EMB HT BHT



SIZES S-4XL, 5XL-6XL | LT-6XLT*

*Extended sizes 😑 available in marked colors

PCS (P)	1-49	50-299	300-799	+008
S-XL	\$30.50	\$29.00	\$27.50	\$26.00
2XL-6XL	LT-6XLT	add \$2.00 each size up		ze up



980 Blake NON-IRON FINE TWILL DRESS SHIRT

- 4.8 oz. wrinkle-free cotton
- 80-doubles yarn for soft hand feel
- Medium-spread collar with collar stays
- Left chest pocket and 2-button cuffs
- Single-needle tailoring and back yoke

DECORATION EMB HT BHT SIZES S-4XL, LT-4XLT*

*Extended sizes 😑 available in marked colors











Companion Style 972 Brooke

PCS (P)	1-49	50-299	300-799	800+
S-XL	\$58.50	\$55.50	\$52.50	\$49.50
2XL-4XL L	T-4XLT	add \$4.00 each size up		ze up

QUARTER-ZIPS



K210 Sprinter

KL210 Lady Sprinter

HEATHER QUARTER-ZIP PERFORMANCE PULLOVER

- 5 oz. polyester heather jersey knit
- Tri-Mountain UltraCool® moisture-wicking
- Contrast zipper, mesh side panels and inner collar
- Open cuffs and square bottom

DECORATION EMB HT LZR BHT **SIZES S-4XL**

PCS (P)	1-49	50-299	300-799	+008
S-XL	\$39.50	\$37.50	\$35.50	\$33.50
2XL-4XL		add \$3.00 e	each size up	



K521 Athos

Companion Style KL521 Athena

HEATHER QUARTER-ZIP PERFORMANCE PULLOVER

- 5.3 oz. polyester bird-eye knit
- Tri-Mountain UltraCool® moisture-wicking
- Invisible zippered placket
- Cover stitching along front and back V yokes

DECORATION EMB HT LZR BHT SIZES S-4XL

PCS (P)	1-49	50-299	300-799	800+
S-XL	\$40.00	\$38.00	\$36.00	\$34.00
2XL-4XL		add \$3.00 (each size up	



K527 Harris

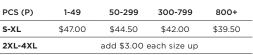
HERRINGBONE QUARTER-ZIP PULLOVER

- 7 oz. polyester jacquard herringbone knit
- Tri-Mountain UltraCool® moisture-wicking
- Self-fabric cuffs and waistband
- Cover stitching along shoulder, sleeves, front and back seams and waistband

DECORATION EMB HT BHT SIZES S-4XL









Back

FLEECE



F7608 Alpine

Companion Style 7120 Windsor

MIDWEIGHT MICRO FLEECE JACKET

- 8.4 oz. polyester anti-pilling micro fleece
- Two zippered pockets and charcoal knit bound cuffs
- Front yoke and draw-cord hem

DECORATION EMB LZR

SIZES S-4XL, LT-4XLT* *Extended sizes available in marked colors

PCS (P)	1-49	50-299	300-799	+008
S-XL	\$34.00	\$32.00	\$30.00	\$28.00
2XL-4XL	LT-4XLT	add \$2.00 each size up		ze up



7350 Contender

Companion Style

PERFORMANCE FLEECE JACKET

- 8.6 oz. midweight polyester fleece
- Chest and front zippered pockets
- Elastic-bound cuffs and brushed interior

DECORATION EMB HT LZR BHT



SIZES S-4XL, LT-4XLT*

*Extended sizes available in marked colors					
PCS (P)	1-49	50-299	300-799	+008	
S-XL	\$55.00	\$52.00	\$49.00	\$46.00	
2XL-4XL LT-4XLT add \$4.00 each size up			ze up		



F7173 CF-2 **CARBON FIBER FULL-ZIP HOODY**

- 8.5 oz. polyester double-dyed fleece with carbon fiber pattern
- Contrast zipper placket and drawstring hood
- Contrast cover stitching along raglan sleeves and kangaroo pocket
- · Elastic cuffs and draw-cord bottom

DECORATION EMB HT BHT SIZES S-4XL









SWEATSHIRTS





- 8.6 oz. 60% cotton/40% polyester fleece hooded sweatshirt
- Kangaroo pocket, rib-knit cuffs and waistband
- · Lined hood with drawstring and half-moon back yoke

DECORATION EMB HT BHT
SIZES S-4XL, LT-4XLT*

*Extended sizes (available in marked colors

 PCS (P)
 1-49
 50-299
 300-799
 800+

 5-XL
 \$28.00
 \$26.50
 \$25.00
 \$23.50

 2XL-4XL | LT-4XLT
 add \$2.00 each size up



689 PerspectiveSUEDE-FINISH PULLOVER HOODY

- 10 oz. 80% cotton/20% poly fleece hooded sweatshirt
- Kangaroo pocket, rib-knit cuffs and waistband
- Lined hood with drawstring

DECORATION EMB HT BHT

SIZES S-4XL, 5XL-6XL | LT-6XLT*

*Extended sizes 🔳 available in marked colors

 PCS (P)
 1-49
 50-299
 300-799
 800+

 S-XL
 \$47.00
 \$44.50
 \$42.00
 \$39.50

 2XL-6XL | LT-6XLT
 add \$3.00 each size up



F7090

M'S LAYER KNIT ZIP HOODY

- 9.8 oz. 90% polyester/10% spandex layer knit
- Superior hand and drape
- Black reverse zipper placket, hood drawstring
- Bound cuffs and bound drop tail sweep
- Kangaroo pocket with hidden zippered media pocket

DECORATION EMB HT LZR BHT
SIZES S-4XL





PCS (P)	1-49	50-299	300-799	800 +
S-XL	\$58.50	\$55.50	\$52.50	\$49.50
2XL-4XL	ć	add \$4.00 ea	ach size up	

WINDSHIRTS





SHORT SLEEVE HALF-ZIP WINDSHIRT

- Windproof/water-resistant microfiber polyester
- Two side zippered pockets along contrast panels
- Adjustable drawstring bottom with cord locks

DECORATION EMB HT

SIZES S-4XL

PCS (P)	1-49	50-299	300-799	800+
S-XL	\$37.50	\$35.50	\$33.50	\$31.50
2XL-4XL	add \$3.00 each size up			



2500 Windstar **MICROFIBER WINDSHIRT**

- Windproof/water-resistant microfiber polyester
- Lightweight nylon lining
- Rib-knit crossover collar, cuffs and waistband
- Two side seam pockets

DECORATION EMB HT

SIZES S-6XL, LT-6XLT*

*Extended sizes 😑 available in marked colors

PCS (P)	1-49	50-299	300-799	+008
S-XL	\$43.00	\$40.50	\$38.00	\$35.50
2XL-6XL	LT-6XLT	add \$	3.00 each si	ze up



J2080 Wade

HALF-ZIP WINDSHIRT

- 96% polyester/4% spandex water-repellent/ windproof shell
- Contrast reverse placket zipper with metal puller
- Half elastic cuffs and adjustable drawcord sweep
- Two side seam pockets

DECORATION EMB HT LZR BHT **SIZES S-4XL**

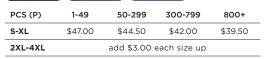
Black/

Black











Back

LIGHTWEIGHT JACKETS



J1400 Vital LWJ

Companion Style JL1400 Lady Vital LWJ

CORE LIGHTWEIGHT JACKET

- Windproof/water-resistant polyester shell
- Poly mesh body lining with nylon lined sleeves
- Concealed hood, two welt pockets, half elastic cuffs
- Open bottom with adjustable drawcord

DECORATION EMB HTT



SIZES S-4XL, 5XL-6XL | LT-6XLT*

*Extended sizes 🔳 available in marked colors

PCS (P)	1-49	50-299	300-799	+008
S-XL	\$37.50	\$35.50	\$33.50	\$31.50
2XL-6XL LT-6XLT		add \$	3.00 each si	ze up



J5308 Radius **POPLIN JACKET**

- Windproof/water-resistant
- 65% polyester/35% cotton shell
- Polyester mesh body and nylon sleeve lining
- Two welt pockets and an inner chest zippered

DECORATION EMB HT BHT





SIZES S-4XL, LT-4XLT, 5XL-6XL | 5XLT-6XLT*

*Extended sizes 😑 available in marked colors

PCS (P)	1-49	50-299	300-799	800+
S-XL	\$55.00	\$52.00	\$49.00	\$46.00
2XL-6XL	LT-6XLT	add 9	4.00 each si	ze up



1730 CF-1

LIGHTWEIGHT HOODED JACKET

- Windproof/water-resistant
- Poly mini grid dobby shell
- Vented back yoke with mesh panel
- Contrast zippered side pockets, left bicep pocket
- Raglan sleeves, adjustable hidden hood in collar
- Elastic cuffs and draw-cord bottom hem

DECORATION EMB HT BHT SIZES S-4XL













SOFT SHELL JACKETS





J6350 Vital Bonded Soft Shell **CORE BONDED SOFT SHELL JACKET**

- 96% poly/4% spandex water-resistant shell
- Bonded micro fleece lining with membrane
- Welt pockets, bound cuffs and drawcord bottom

DECORATION EMB HT LZR BHT

SIZES S-4XL, 5XL-6XL | LT-6XLT*

*Extended sizes 🔳 available in marked colors

PCS (P)	1-49	50-299	300-799	+008
S-XL	\$44.50	\$42.00	\$39.50	\$37.00
2XL-6XL	LT-6XLT	.T add \$3.00 each size up		





JL6380 Lady Quest

J6380 Quest **BONDED SOFT SHELL JACKET**

- 94% poly/6% spandex water-resistant shell Bonded micro fleece lining with membrane
- Welt pockets and bound cuffs

DECORATION EMB HT BHT

SIZES S-4XL, LT-4XLT*

*Extended sizes 🕫 available in marked colors

S-XL \$66.00 \$62.50 \$59.	00 \$55.50
2XL-4XL LT-4XLT add \$4.00 e.	ach size up



6400 Flight

PREMIUM BONDED SOFT SHELL JACKET

- Stretch windproof/water-resistant
- 88% polyester/12% spandex shell
- Bonded 8.1 oz. anti-pilling dark gray micro fleece lining with breathable membrane
- Zippered chest and front pockets w/zipper garage
- Front and back yokes and fleece lined chin guard
- Elastic-bound cuffs and open sweep
- Temperature Rating Warmest: 14° to 54° Fahrenheit

DECORATION EMB HT LZR BHT

SIZES S-4XL, LT-4XLT*







6420 Ascent

INSULATED JACKETS



J1480 Alden

JL1480 Alameda

MIDWEIGHT NYLON/FLEECE JACKET

- Windproof/water-resistant polyester shell
- 8 oz. poly micro fleece body lining
- Nylon lined sleeves, concealed hood
- Two zippered pockets, elastic cuffs
- Open bottom with adjustable drawcord
- EmbAccess™ system for clean embroidery

DECORATION EMB HT SIZES S-4XL

PCS (P)	1-49	50-299	300-799	+008
S-XL	\$47.00	\$44.50	\$42.00	\$39.50
2XL-4XL		add \$3.00 (each size up	



8800 Mountaineer THREE SEASON NYLON/FLEECE JACKET

- Windproof/water-resistant nylon shell
- 11.5 oz. heavyweight anti-pilling Panda Fleece™ lining with polyfilled sleeves
- Two zippered front pockets and one inner right
- Temperature Rating Warmest: 5° to 50° Fahrenheit

DECORATION EMB HT

SIZES XS-4XL, 5XL-6XL | LT-6XLT*

PCS (P)	1-49	50-299	300-799	+008
XS-XL	\$60.00	\$57.00	\$54.00	\$51.00
2XL-6XL L	T-6XLT	add \$4.00 each size up		



8880 Saga

POLYESTER/FLEECE JACKET

- Windproof/water-resistant poly reversed dobby shell
- 7.8 oz. anti-pilling micro fleece lining, polyfilled sleeves
- Two zippered front pockets
- Inner right chest pocket
- Inner storm flap and adjustable hook and loop cuffs
- Open bottom with draw-cord hem

DECORATION EMB HT BHT

EmbAccess™ system for clean embroidery

SIZES S-4XL, LT-4XLT*





Companion Style 8860 Sequel

WOMEN'S INNERWEAR



LBOO4 Aria TWIST FRONT TOP

- 6.7 oz. 95% rayon/5% spandex
- Ultra soft jersey knit
- Rounded neckline and open sleeves
- Knot is sewn down inside for easy care

DECORATION EMB HT BHT SIZES XS-4XL

PCS (P)	1-49	50-299	300-799	+008
XS-XL	\$35.50	\$33.50	\$31.50	\$29.50
2XL-4XL		add \$2.00 e	each size up	



LB134 Sofia 3/4 SLEEVE SPLIT NECK TOP

- 6.7 oz. 95% cotton/5% spandex jersey knit
- Raglan sleeves, open cuffs and bottom

DECORATION EMB HT BHT SIZES XS-4XL

PCS (P)	1-49	50-299	300-799	800+
XS-XL	\$35.50	\$33.50	\$31.50	\$29.50
2XL-4XL	add \$2.00 each size up			



LB759 Julianne LONG SLEEVE TUNIC

- 5.1 oz. 95% polyester/5% spandex
- Adjustable roll-up sleeves with tabs
- Three silver button Y-neckline
- Chest pockets, back yoke and rounded sweep
- Front and back princess seams

DECORATION EMB HT LZR BHT SIZES XS-4XL



add \$3.00 each size up

WOMEN'S OUTERWEAR



LB648 Mila 3/4 SLEEVE KNIT CARDIGAN

- 6.7 oz. 95% rayon/5% spandex ultra soft jersey
- 3/4 sleeves with button tab closure
- Extended self-fabric open collar
- Two side seam pockets
- Open cuffs and sweep

DECORATION	EMB	HT	BHT
SIZES XS-4XL			

PCS (P)	1-49	50-299	300-799	+008
XS-XL	\$37.50	\$35.50	\$33.50	\$31.50
2XL-4XL				



LB8872 Aviya REVERSIBLE BOMBER JACKET

- Windproof/water-resistant polyester matte satin shell
- 1.4 oz. polyester horizontal quilted lining
- Rib-knit collar, cuffs and sweep

Black/Grav

Olive/Black

Metal placket zipper and bicep exterior pocket

DECORATION EMB HT

PCS (P)	1-49	50-299	300-799	+008	
XS-XL	\$71.50	\$67.50	\$63.50	\$59.50	
2XL-4XL	add \$4.00 each size up				



LB8252 Harper QUILTED HOODED VEST

- Windproof/water-repellant poly shell with 1.4 oz. polyfill
- 95% polyester/5% spandex peached black jersey lining and side panels
- Hidden side zippered pockets
- Black binding along armhole and inner neckline
- Black drawstring along hood hem
- EmbAccess™ system for clean embroidery

DECORATION EMB





WORKWEAR



J4550 Foreman CORE HOODED CANVAS JACKET

- 9 oz. cotton canvas shell
- 6 oz. polyfill quilted body
- 4 oz. polyfill quilted sleeves and hood
- Kangaroo pocket, Inner right chest pocket

DECORATION EMB HT BHT SIZES S-4XL, LT-4XLT*

*Extended sizes E available in marked colors

 PCS (P)
 1-49
 50-299
 300-799
 800+

 S-XL
 \$76.00
 \$72.00
 \$68.00
 \$64.00

 2XL-4XL | LT-4XLT
 add \$4.00 each size up



4600 TimberlinePREMIUM HOODED CANVAS JACKET

- 12 oz. cotton canvas shell
- Lined w/6.8 oz. polyfill quilted body
- 5.4 oz. polyfill quilted sleeves and hood
- Front pockets and inner right chest pocket
- Temperature Rating Warmest: -4° to 45° Fahrenheit

DECORATION EMB HT BHT SIZES S-4XL, 5XL-6XL | LT-6XLT*

PCS (P)	1-49	50-299	300-799	+008
S-XL	\$87.00	\$82.50	\$78.00	\$73.50
2XL-6XL	LT-6XLT	add \$	4.00 each si	ze up



4700 Sequoia 2-IN-1 SYSTEM CANVAS JACKET

- 12 oz. cotton canvas shell
- Full button-out 9.2 oz. wool/acrylic/poly lining
- Corduroy collar, rib-knit cuffs and waistband
- Two welt pockets and zippered right chest pocket
- YKK zippers

DECORATION EMB HT BHT

SIZES XS-6XL, LT-6XLT*

*Extended sizes (E) available in marked colors













SIZE CHART Gold









HIP

MEN	xs	S	М	L	XL	2XL	3XL	4XL	5XL	6XL
Chest (inches)	31-33	35-37	39-41	43-45	47-49	51-53	55-57	59-61	63-65	67-69
WOMEN	xs	s	М	L	XL	2XL	3XL	4XL		
Dress Size	2-4	6-8	10-12	14-16	18-20	22-24	26-28	30-32		
YOUTH	XS	s	М	L	XL					
	4-5	6-8	10-12	14-16	18-20					

^{*}Tall Sizes are 2" longer in sleeve and body lengths.





Lilac Bloom Styles:	XS	S	M	L	XL	2XL	3XL	4XL
Dress Size	2-4	4-6	8-10	12-14	16-18	20-22	24-26	28-30
Chest (Inches)	32-34	35-37	38-40	41-43	44-46	47-49	50-53	54-57
Waist (inches)	25-27	28-30	31-33	34-36	37-39	40-42	43-46	47-50
Hip (inches)	34-36	37-39	40-42	43-45	46-48	49-51	52-55	56-59


CHEST: Measure just under the arms, across the fullest part of chest, around shoulder blades holding tape firm and level.

WAIST: Measure around your natural waistline, keeping one finger between the tape and the waist.

HIP: In standing position, measure around the fullest point of hips.

Every woman's body is unique. For best results, ask your authorized Tri-Mountain dealer to help you obtain a full-size run to try on in person.

^{*}Detailed size specs on each style are available upon request.



EMB EMBROIDERY

We first launched our Worry-Free Embroidery® Service in 2008 and this classic decorating method continues to be the most popular decoration choice.



HI HEAT TRANSFER

Pre-printed art is pressed onto the garment. This process has been refined over the years and is a great option for performance apparel.



LZR LASER ETCHING

Using lasers, the top layer of a garment is burned slightly, creating a precise, tonal design. Great option for varying logo sizes and locations.





All the benefits and features of the standard heat transfer, digitally printed in full color, but with a clean, borderless edge.

